
Repeating Pattern Process Book








Table of Contents

- Introduction 3
- Research 4
- Ideation 5
- Revisions 6
- Final 7

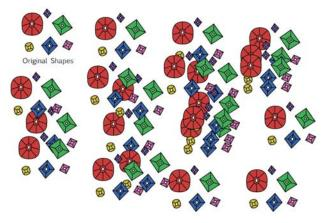
Introduction


It had been a few years since I had completed a seamless pattern, and with recent additions to programs and technology I wanted to try and create new designs on Procreate. I wanted the patterns to be cute and have a variety of styles to test out the diffiulty of artistic variations in a seamless pattern.

Research

Some of my research involved learning to make a seamless pattern in Procreate. Once I had a grasp on this concept, I looked at other seamless patterns to see what sorts of ideas I could come up with.







Ideation




~ ~ hin

Revisions

Really, the only revisions that needed to be done were to change the weiner dog pattern to diagonal instead of vertical. In theory, this sounds easy; in actuality, though, since the illustrations were merged I had to recreate a few portions of the drawings.



Final





7

