





ZIWEI WANG

Image: Image:

FOUND TYPE EXHIBITION POSTER

This poster is the visual invitation to the "Found Type Exhibition," a collaborative display of typography where reality and imagination converge through the alphabet. Featuring 26 letters captured in photographs by myself and my classmates, it celebrates the unique narrative behind each character. Together, these letters form a mosaic of perspectives, each one an artifact of our collective exploration into the art of found typography.










ZIPCLOUD

"ZipCloud" is an original logo designed for a cloud storage application that combines speed and accessibility. The logo features a zip design with colors that fade into each other, representing safe and smooth movement of data. The rising square shapes show digital data going up into the cloud, using soft, modern colors.







ZipCloud

PAPAR PACK FOOD DELIVERY

Paper Pack is a food delivery brand that highlights the simple beauty of food packaging. My design combines a natural, eco-friendly look with the usefulness modern customers need. The brand is shown on various recyclable materials and shows a dedication to being sustainable while still being stylish and functional.





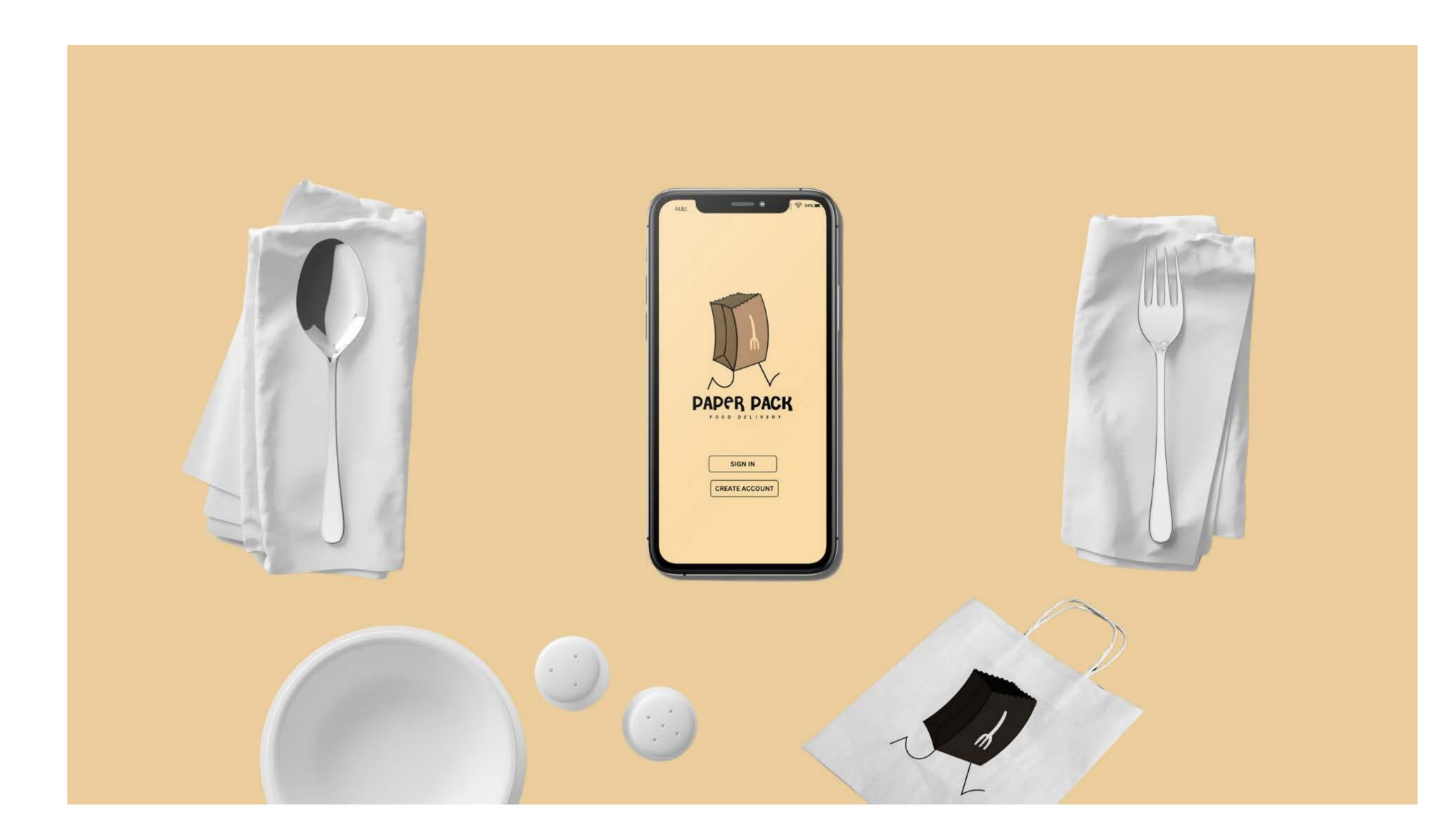














CRUNCH GRANOLA

The "Crunch Granola" logo captures the fun and healthy nature of the snack. It's designed for a creative granola brand and shows a playful, bite-marked moon to represent the snack's crunchiness. The natural colors and old-fashioned style of the letters show that the granola is made from natural ingredients with a homemade feel. The goal for this logo design is invites people to enjoy a healthy and enjoyable snack.









GROCERY APP DESIGN

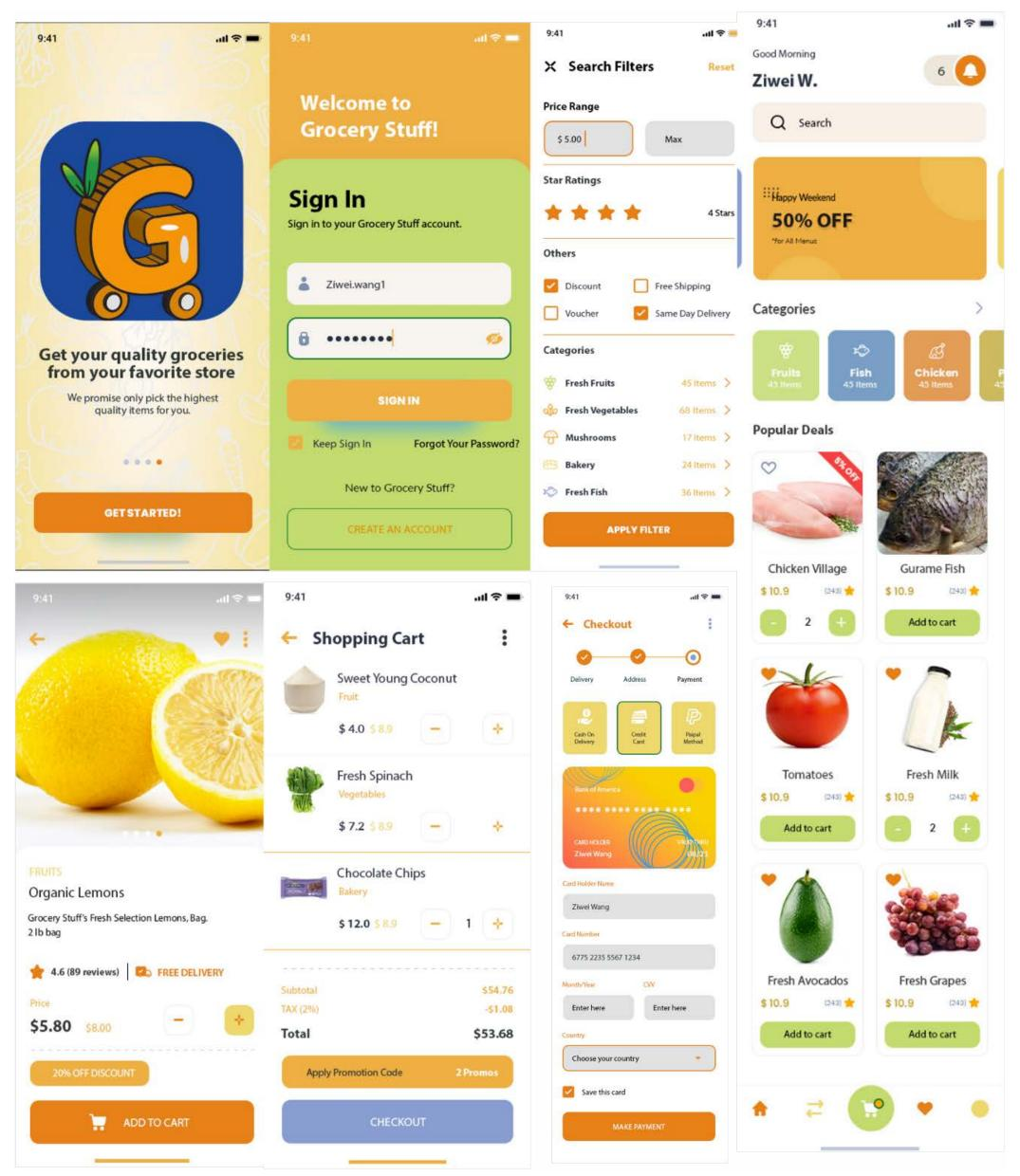
The "Grocery Stuff" app features a customized design that changes the grocery shopping experience with its user-friendly interface and convenient delivery service. I used bright colors and clear icons to make the whole shopping process simple and fun. This app focuses on making things clear and quick, so people can find and buy groceries without hassle, turning the weekly shop into a smooth and enjoyable experience. I've mixed fun visuals with practical design, ensuring that people not only get what they need but also enjoy their time in the app.







DESIGN





PROCESSING MUSIC FESTVIAL

For the "Processing" Asian-pop music festival, I designed a set of eye-catching promotional materials that capture the lively feel of the event. The posters and billboards show a bright, digital-inspired icon that represents a mix of modern styles and music. I also made a series of products including t-shirts and mugs, all featuring the bold and dynamic look of the festival's theme. This design project helps promote the event and celebrates the vibrant spirit of Asian pop culture.









COME CHECH AT WWW.PROCESSING.COM 🖤









ΤΑΤΤΟΟ


This tattoo design is my original work which reminds us of the simple creativity of childhood. The tattoo features a happy Lego robot surrounded by blocks, representing the happiness and self-discovery that come from playing alone. With its vivid colors and detailed shading, the tattoo connects the simple joys of our childhood with how they stay with us as adults. It celebrates the quiet times spent building not just structures, but also memories and dreams.













SEAMLESS PATTERN

This pattern design is inspired by the Western desert, blending the mystery of the dry landscape with familiar symbols. It features cowboy hats, boots, and whiskey bottles mixed with the tough look of cacti and rattlesnakes, all set against a deep brown background that captures the wild nature of the wilderness. Perfect for many uses like wallpapers and phone cases. This pattern can adds a touch of the adventurous Western spirit to everyday items.






















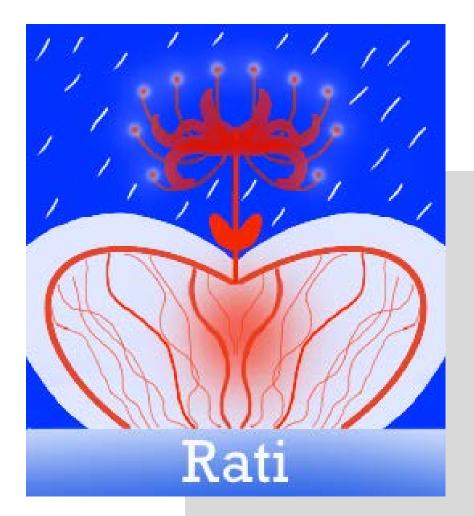





STAMP SERIES

In this stamp series, I've translated the profound emotions outlined in ancient Buddhist scriptures—love, hate, greed, and anger—into a visual language that speaks across cultures. Each stamp is a window into these deep human experiences, labeled in the elegant script of Sanskrit to honor their historical roots. The designs mean to capture the essence of each emotion, aiming to spark self-reflection and a deeper understanding of these human feelings.
















DECK OF CARDS

This deck of cards is a creative mix of fun and tradition, inspired by China's ancient 24 solar terms used in farming. Each card shows a part of China's old farming calendar, capturing the changing seasons with colorful pictures and Chinese writing. This project turns a regular deck of cards into a cultural adventure, letting players touch and shuffle through centuries of knowledge about nature's rhythms. It's a game, a story, and also a celebration of cultural history all rolled into one.

















ģ






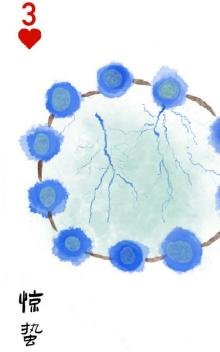












Ē

9

6






Ĝ

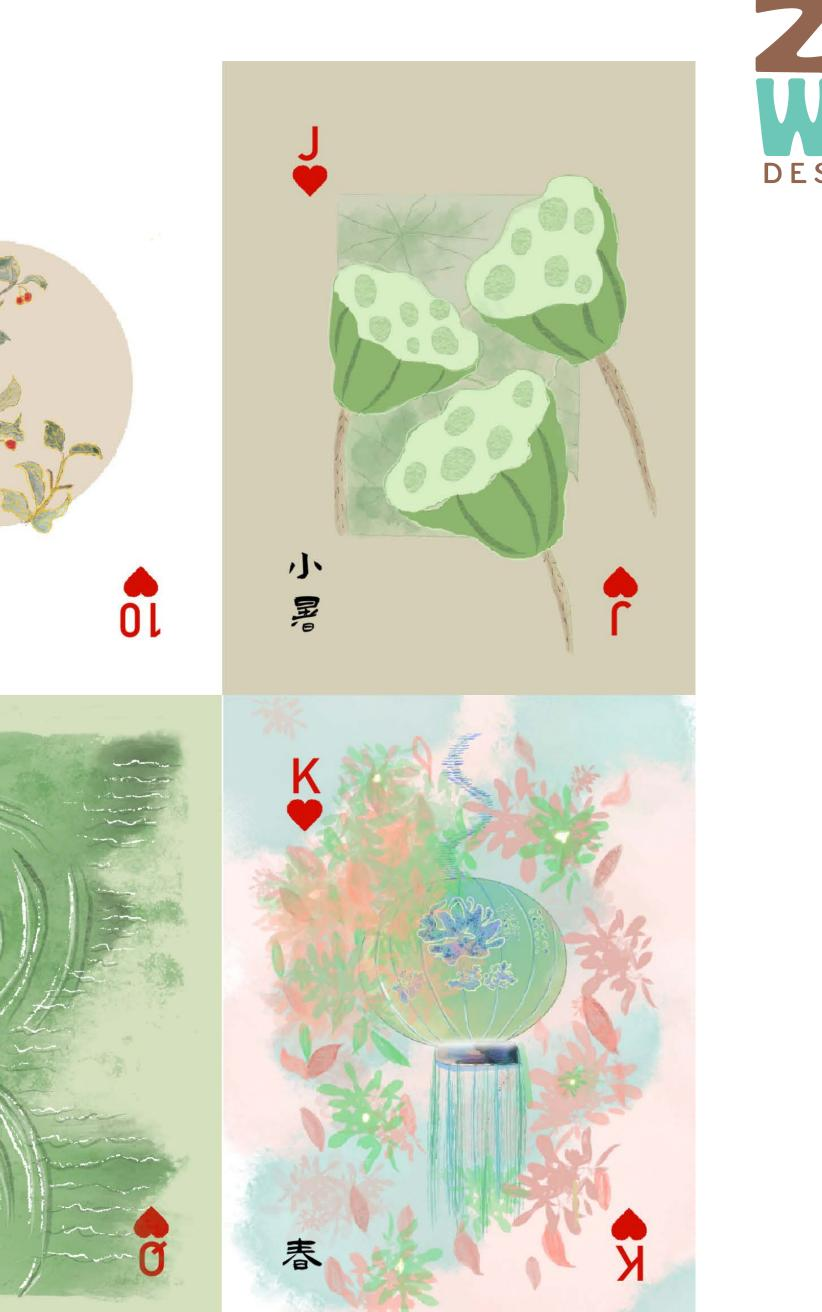





















立个

小雪


∳ ∠





大雪


8













霜降











VALCANO MACTCHBOOK


This project is inspired by the movie "Fire of Love," which tells the story of explorers fascinated by a beautiful but dangerous volcano. I chose a volcano as the main theme for my project because the film deeply influenced how I see them—forces that both create and destroy. It shows how small we are compared to nature's power and the beauty of chasing dreams no matter the challenges. In my design process, I made a series of digital drawings using Procreate. These were then turned into a real matchbook with detailed artwork on each one and a cotton-stuffed volcano feature, representing the nature of volcanoes.















INFORMATION POSTER

For this project, I decided to summarize and present the number of times I apologized from January to April. I chose to create a poster because I felt it would be the most effective way to present my data and theme in a visually appealing way. To complete my project, I first sorted through all my cards and entered the information into Excel. From there, I created six statistical charts to represent the overall data and five questions recorded in my cards. Once I had the data organized and visualized in Excel, I used Adobe Illustrator to design the statistical graphics and incorporate them into my poster. Throughout the process, I focused on maintaining a cohesive design and ensuring that the information was presented in a clear and understandable way.





